

MARRAKECH 2015





TH
INTERNATIONAL CONFERENCE ON
RAILWAY
STATIONS







# Introduction of JR East Shinkansen, High Speed Stations

- Takumi, ISHII
- Deputy Director, JAPAN RAILWAY GROUP, Paris Office
- 4A, Station for high speed service



# Content

- Railway in Japan
- ☐ Shinkansen Network
- ☐ About JR East
- ☐ JR East's Shinkansen Network
- Compositions of Shinkansen Station
- Development around the Shinkansen Station
- Economic effects of Shinkansen's Station

# Railway in Japan



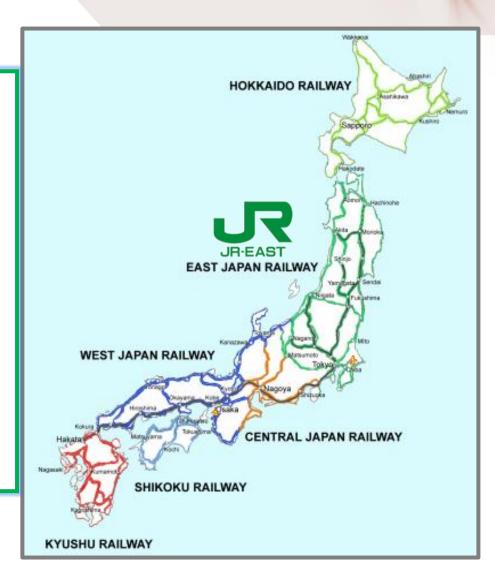
208 Operators

9.0 billion passengers a year for six JRs

23.3 billion passengers a year for the entire Japan

(63.9 million passengers a day)

As of 1st July, 2014



# **Shinkansen Network**

Line Section	Length (km)	Max. Speed (km/h)
Tokaido	552.6	285
Sanyo	644.0	300
Tohoku	713.7	320
Joetsu	303.6	240
Hokuriku	345.5	260
Kyushu	288.9	260
Sub Total	2848.3	
Akita	127.3	130
Yamagata	148.6	130
Sub Total	275.9	
Total	3124.2	

Akita Shinkansen (1997)Shin-Aomori Yamagata Shinkansen Akita Morioka (1992, 99)Yamagata Sendai Mini-Shinkansen Niigata 🤦 Fukushima Tohoku Shinkansen Hokuriku (1982, 85, 91, 02, 10) Shinkansen Kanazawa Nagano (1997, 2015)Joetsu Shinkansen Omiya (1982)Tokyo Sanyo Shinkansen

Tokaido Shinkansen

(1964)

(1972, 75)

Hakata

Shinkansen (2004,11)

Shin-Yatsushiro

Kagoshima-Chuo

Shin-Osaka

# **About JR East**

JR EAST, a passenger railway company, is the largest railway company in JAPAN,

Network: 7.512 km

No. of Passengers: 17,11 million /day

(the largest in the world)

No. of Trains: 12,780 /day

Operating Revenue: 18,40 billion euros

Net Income: 1,29 billion euros

Total Stock Market Value: 19,69 billion euros.

No. of Employees: 59,240 persons

- No subsidies from the government

\*Numbers are as of FY ended March 31 , 2015 1euro = 140 yen



JR-EAS

(Se



## JR East's Shinkansen Network





Very exceptional in Japan 5 directional network from Tokyo

- Network:1470km
- Dedicated Shinkansen line: 1,194 km
- Gauge-converted conventional lines:276 km
- No. of Passengers: 278,000 /day
- No. of Trains: 337 to 415 /day



Ex. Tokyo Station



>Passengers: 418.184 passengers/day (as Shinkansen: 72.850 passengers/day)

>Income: 278.294 million yen/day (No.1 in all JR East's stations)



Shopping area



Art museum



Concourse



Platform for commuter train



# The way for Shinkansen's platform

Passenger has to pass 2 gates to Shinkansen platform

**Passenger flow** 







Concourse (Conventional)

Concourse

(HSR)

Automatic ticket gates

HSR

HSR

Platform Train







**Entrance or Concourse** 


outside ticket gates







Ex. Tokyo Station before Shinkansen's platform Facilites for passenger



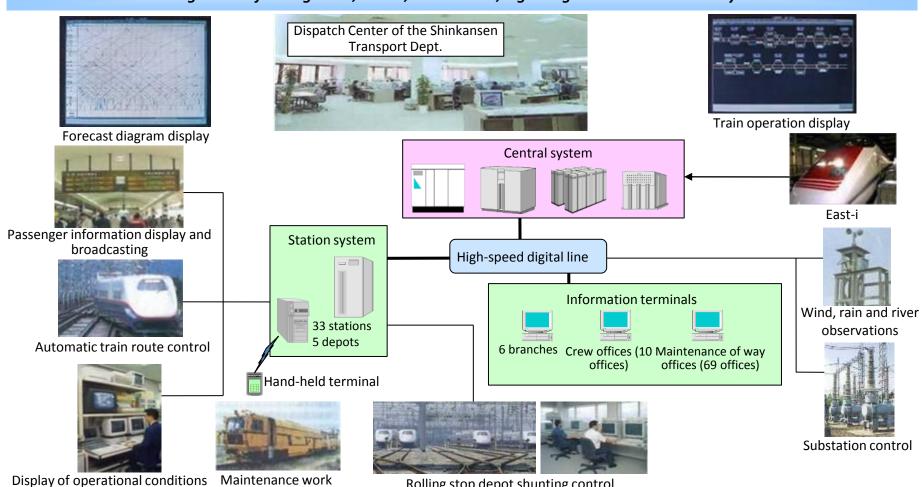






#### New Comprehensive Shinkansen System (COSMOS)

The COSMOS system incorporates the latest computer and communications technology to comprehensively systematize all work, including train and crew allocation for the Tohoku, Joetsu and Nagano Shinkansen lines, train operation control, and maintenance and management of rolling stock, tracks, and electric, signaling and communication systems.



Display of operational conditions Maintenance work Rolling stop depot shunting control Mr. ISHII – JR Paris Office – Introduction of services JR East Shinkansen 12 / 26

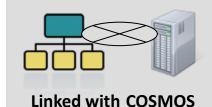
# Passenger Information System



**Trainset** information



Station where stopped









**Near stairs** 



For the train after the next train



Near train entrance



**Concourse level** 

Waiting passengers' positions



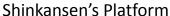
Ex. Tokyo Station on Shinkansen's platform





# Ex. Tokyo Station on Shinkansen's platform Facilites for cleaning staff







Why cleaning staff's office exists under the platform?

In the Past, Supply water for restaurant car and receiving rubbishes



# Ex. Tokyo Station on Shinkansen's platform Working style of cleaning staff

Quick turnaround at Tokyo terminal station



### With a 12-minute turnaround, we can

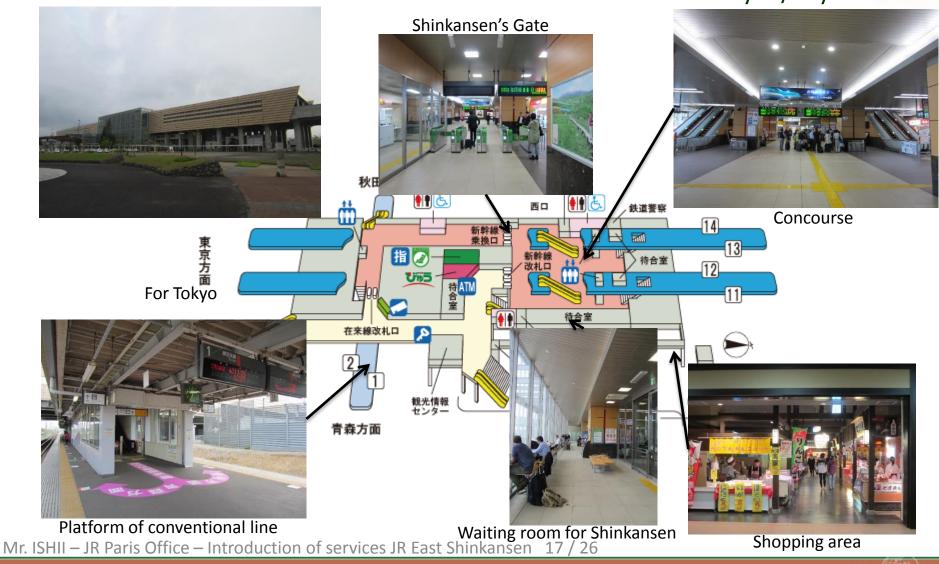
- ✓ provide very frequent service (large capacity) 4 minute headways
- ✓ with minimum train sets => Minimum train sets
- ✓ simplify station layout and infrastructure
  only 2 platforms with 4 tracks

=> Minimum infrastructure



Ex. Shin-Aomori Station

>Passengers: 4.850 passengers/day >Income: 11.497 million yen/day





#### Ex. Shin-Aomori Station Facilites for passenger



Mr. ISHII – JR Paris Office – Introduction of services JR East Shinkansen 18 / 26



### Ex. Shin-Aomori Station




Control box for home door



Emergency train stop button

#### Facilites for staff



Monitor for station staff



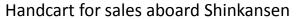
Station Staff's room



Signal for cleaning staff



Lift for staff



#### **Development around the Shinkansen Station**



#### How to increase passengers in the local Shinkansen Station?

✓ Trying to Make attractive places around the Shinkansen Station

Ex. Aomori Station It's close Shin-Aomori Station



#### **Development around the Shinkansen Station**



### How to increase passengers in the local Shinkansen Station?

- ✓ Trying to Make attractive places around the Shinkansen Station
- Ex. Itoigawa Station Hokuriku Shinkansen operated by JR West



**Itoigawa Station** 

✓ The place for community and travelers





Facilities for children and travel information center

Facilities for Train fan in the station



Hachinohe

Shinjo

Yamagat

# Ex. Sakudaira Station (Hokuriku Shinkansen)

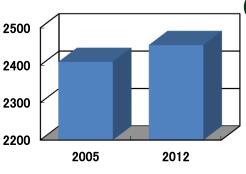


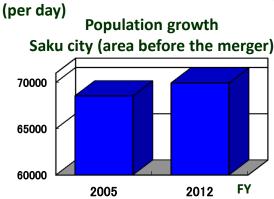
Start of operation: October 1, 1997

Distance from Tokyo (km)	102.8 mile
No. of trains	S: 53
per day	L: 44

S:Shinkansen (High speed) L:Local line

**Number of Shinkansen Passengers** 







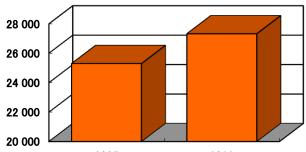


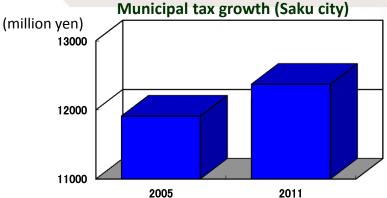
## Development around Sakudaira Station

#### Before the hokuriku shinkansen starts



Householder growth
Saku city (Area before the merger)





10 years after opening (August 2007)



Mr. ISHII – JR Paris Office – Introduction of services JR East Shinkansen 25 / 2

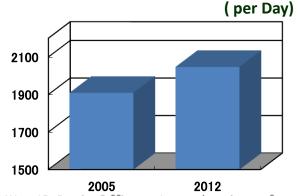


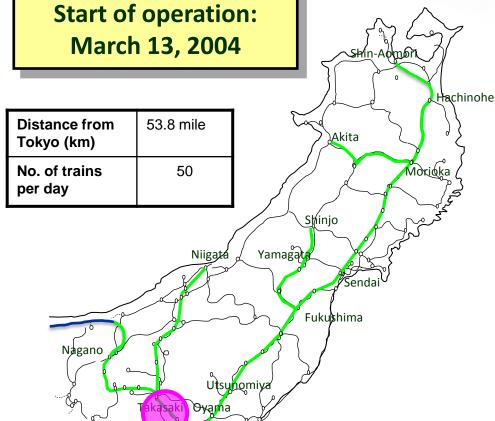
Ex. Honjo Waseda Station

(Joetsu Shinkansen)



**Number of Shinkansen Passengers** 

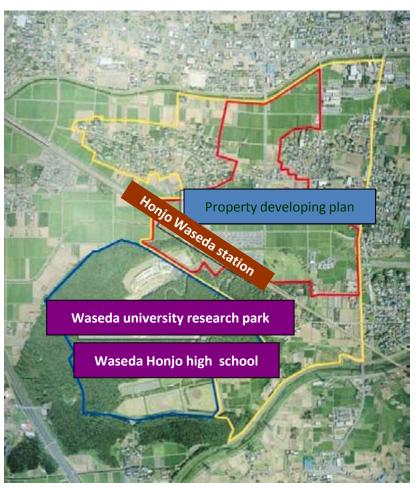




Mr. ISHII – JR Paris Office – Introduction of services JR East Shinkansen 24 / 26

Town management of Honjo Waseda







Waseda university research park



# **THANK YOU**



